MITSUBISHI ELECTRIC HYDRONICS & IT COOLING SYSTEMS S.p.A.





NEXT X TYPE

CLOSE CONTROL AIR CONDITIONER
WITH INNOVATIVE X COILS FROM 52 TO 182 kW



THE "X" REVOLUTION IN PRECISION AIR CONDITIONING

The NEXT X TYPE project has been developed and achieved according to the new, high ΔT temperature standards of modern data centers and with the objective to maximize the performance of the machine.

An innovative air conditioner with a revolutionary idea, structure and application, with the aim to reduce energy consumption, dramatically reduce maintenance costs, provide high reliability and continuous operation.

Around these values, Mitsubishi Electric Hydronics & IT Cooling System's RC brand has developed the X TYPE project with a revolutionary double-stage cooling heat exchanger and has used has used the art components with high efficiency, in order to obtain the lowest pPUE index.





Up to 30 m² of filter surface



Outstanding energy management



Reduced maintenance costs



No waste of water

99,997%

Availability 99,997%



Low pPUE=1,07



Modularity



SHR ratio=1





FILTER SECTION

The section is divided into several boxes each containing two bag filters with G4 efficiency. The high filtering surface ensures a year of operation before replacement. Available also with standard plain filters for a reduced height.

AIR HANDLING SECTION

Innovative double stage "X" coils. Low turbulence on air side. Reduced pressure drops versus a conventional coils.


FANS SECTION

New Plug Fans with EC electric motors and composite impeller of the latest generation, which guarantees a reduction of power consumption. The section is divided into several boxes each containing its own fan with safety net.

FANS SECTION

DOWNFLOW VERSION (Under)

Typical installation is on the perimeter. The units are placed along the perimeter of the data center. Air suction from the top of the unit and air delivery in the underfloor void. The air distribution is achieved by special tiles placed in front of the racks row, forming a cold aisle for air diffusion. Hot air is expelled from the rear of the racks hot aisle then aspirated by the unit.



NEXT X TYPE

A DETAILED CFD ANALYSIS FOR THE BEST


Mechanical design by a 3D software followed by a CFD analysis (Computational Fluid Dynamics) which is a branch of fluid mechanics that uses numerical methods and algorithms to solve and analyze problems that involve fluid flows.

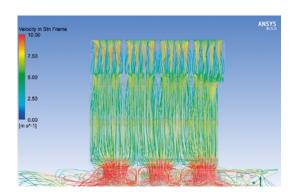
CFD analysis was used to compare NEXT X TYPE with the traditional precision A/C solution consisting of a 140 kW cooling capacity unit with single 8-row coil.


CDF analysis of air flow and temperature of the prototype NEXT X TYPE.

TRADITIONAL UNIT











The results from this study was the construction of a prototype NEXT X TYPE, with a cooling capacity of 140 kW, characterized by an innovative layout to ensure the highest possible performance:

- SYMMETRICAL HEAT EXCHANGER
- ▼ TWO COOLING STAGES
- ✓ NO PIPING IN THE HEAT EXCHANGER SECTION
- SUPPLY FANS IN AXIS WITH THE HEAT EXCHANGER
- → PRESSURE DROPS MINIMIZED




INSIDE X

The heart of NEXT X TYPE is the innovative X coils.

Compared with traditional coil systems, NEXT X TYPE has advantages in every respect.

A new layout specifically developed to provide high heat transfer and lower air side and water side pressure drops.





4 sizes min ΔT10°C X coil Bag Filters Variable air flow Variable water flow

2-way motorized valve
Air return temperature probe
Air supply temperature probe
Chilled water inlet temperature probe
Chilled water outlet temperature probe

NEXT X TYPE has innovative operating conditions with SHR=1 to maximize the performance of the machine.

Air return temperature: 35°C or higher Air delivery temperature: 23°C or higher Chilled water inlet temperature: min 18°C with Δ T10°C or larger

WIDE RANGE OF ACCESSORIES

NEXT X TYPE has a wide range of accessories designed to maximize the performance of the unit.

Software ADVANCED intelligent NET for IT Cooling, that maximizes the energy savings in Load Sharing Characterised control valve with sensor-operated flow Double power supply with automatic transfer switch M5, M6, F7 efficiency air filters.

RC CLOUD PLATFORM, the most advanced solution in unattended monitoring and remote management for an air conditioning plant.





NEXT X TYPE



CLOSE CONTROL AIR CONDITIONER FROM 52 TO 182 kW





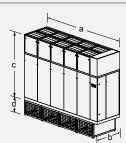




MODEL		T1 S	T2 S	T3 S	T4 S
COOLING CAPACITY (1)					
Total	kW	49,3	93,3	133	173
Sensible	kW	49,3	93,3	133	173
SHR	kW/kW	1	1	1	1
Power input	kW	1,2	2,9	4,5	6,2
EER (1)		40,7	32	29,3	27,8
Plug fans EC	n.	1	2	3	4
Air flow	m³/h	11000	21200	30600	40000
Nominal external static pressure	Pa	30	30	30	30
Max external static pressure	Pa	330	280	270	260
"X" Type cooling coil					
Water flow rate	m³/h	4,26	8,06	11,5	15
Pressure drop - coil + valve	kPa	21,6	43,5	33,6	31
Air filters	n.	4	6	8	10
Efficiency		G4	G4	G4	G4
Filtering surface	m ²	11,8	17,6	23,5	29,4
Power supply	V/Ph/Hz	400/3/50+N	400/3/50+N	400/3/50+N	400/3/50+N
Max unit operating current (FLA)	Α	4,4	8,7	13,1	17,4
SOUND LEVEL - ISO 3744 (2)					
On air delivery	dB(A)	74,2	75,7	76,8	77,7
On air intake	dB(A)	63,1	67,2	68,3	69
On front side	dB(A)	55,6	60	61,4	62,3
Net weight	kg	494	765	1042	1330
Net weight Air handling section		357	525	703	892
Net weight Filters section		64	94	120	146
Net weight Fans section	kg	73	146	219	292
CONNECTIONS					
Water inlet/outlet - ISO 7/1 - R	Ø	1+1/2"	2"	2"	2+1/2"
Condensate discharge – Rubber pipe	FØ	1/2"	1/2"	1/2"	1/2"
DIMENSIONS					
a		1620	2260	2900	3540
b		1100	1100	1100	1100
С		2375	2375	2375	2375
d		525	525	525	525



THE COOLING CAPACITY DOES NOT CONSIDER THE SUPPLY FAN MOTOR THERMAL LOAD (1) Characteristics referred to entering air at 35°C - 30%RH; chilled water temperature 18-28°C - 0% glycol (2) Noise level at 1 meter in free field.









Eco Changes is the Mitsubishi Electric Group's environmental statement, and expresses the Group's stance on environmental management. Through a wide range of businesses, we are helping contribute to the realization of a sustainable society.

MITSUBISHI ELECTRIC HYDRONICS & IT COOLING SYSTEMS S.p.A.

Head Office: Via Roma 5 - 27010 Valle Salimbene (PV) - Italy Tel +39 (0) 382 433 811 - Fax +39 (0) 382 587 148 www.rcitcooling.com www.melcohit.com